BILL PAY GUIDE

Pay your bills anywhere, anytime from your mobile banking app

Checking

Savings

Credit Card

My Business

OLICK LINKS

Manage Alerts

Enroll in payments

(\$)

[]

 \equiv

\$1,500.00

\$12,456.52

\$3,000.00

-\$2,000.00 Avail bal \$1,788.63

pmoney

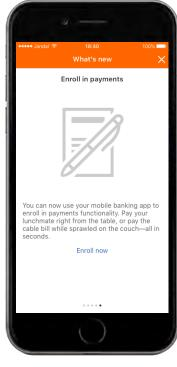
Avail bal \$1,450.95

Avail bal \$12,456.52

How to enroll in mobile bill pay

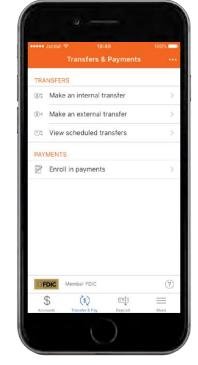
Enrollment process


There are a lot of ways for users to first discover enrollment in payments if they are not already enrolled! The first three screens you see here showcase the different places users can begin the bill pay enrollment process.

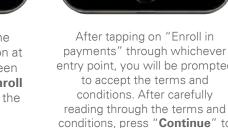


If you have recently updated the app, you will be greeted by the 'What's New?' screen where you can tap on "Enroll Now" to begin the enrollment process.

After logging in, you will see the Accounts page. You can also tap on the "Enroll in payments" quick link at the bottom of the screen to begin the enrollment process.







Paving bills and people is too easy.

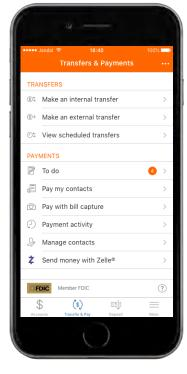
Please read these Terms and

Conditions carefully start using

payments functionality. Press continue to accept Terms and Conditions.

Continue

entry point, you will be prompted to accept the terms and conditions. After carefully reading through the terms and conditions, press "Continue" to enroll in bill pay. This step may vary by financial institution.



After enrolling in mobile bill pay, you are able to pay your bills and contacts from the convenience of your mobile app.

Screenshots are for illustrative purposes only. Exact functionality may vary by financial institution.